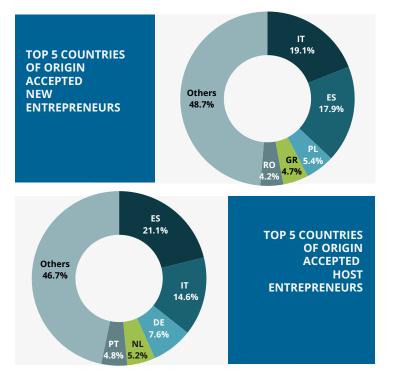


The exchange programme for entrepreneurs funded by the EU to stimulate entrepreneurship and cross-border trade in Europe

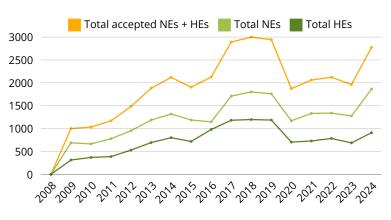
% %



An initiative of the

Registered New Entrepreneurs (NEs)

32,204 is the number of entrepreneurs who have successfully been accepted for the programme since it started in 2009. This number represents 58% of the total amount of applications received. New entrepreneurs account for 66%, and Host entrepreneurs for 34%.

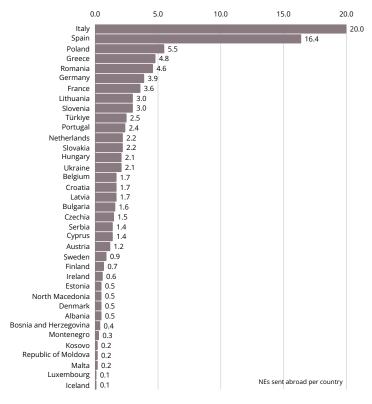


Female 30% Male 70%

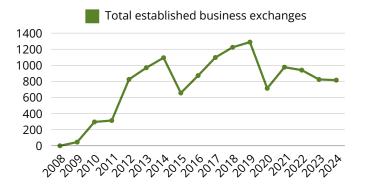
Registered Host Entrepreneurs (HEs)

| Other | | 14.69 |
|-------------------|---|-------|
| Advertising | | 13.99 |
| Education | | 10.99 |
| Architecture | | 8.3% |
| Tourism | | 8.1% |
| ICT | | 7.8% |
| Entertainment | | 6% |
| Consultancy | | 5.6% |
| Personal services | • | 4.2% |
| Food, beverage | • | 4% |
| Health&Beauty | • | 3.8% |
| Clothing | • | 3.4% |
| Social Economy | • | 3.4% |
| Agriculture | | 3.1% |
| Crafts | | 2.7% |
| | | |

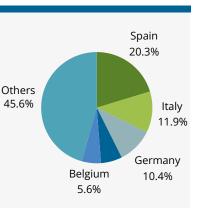
SECTORS OF ACTIVITY OF NEW AND HOST ENTREPRENEURS



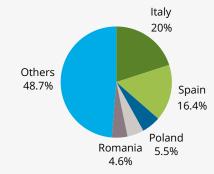
Since its launch in 2009, 12,734 exchanges have been established across the EU Member States and additional participating countries of which 11,872 are completed.

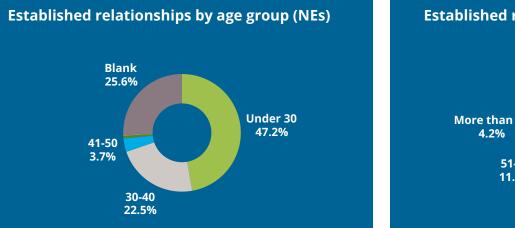


Spain leads as the most sought-after destination, hosting 2,585 exchanges, followed by Italy with 1,519 exchanges. Germany comes in third with 1,321 exchanges, followed by the Netherlands (787), and Belgium (711).

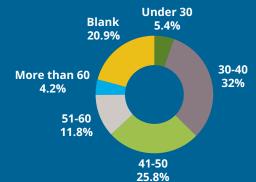


The top countries where new entrepreneurs predominantly come from are Italy with 2,547, Spain with 2,090, Poland with 703, Greece with 611, and Romania with 583.





Established relationships by age group (HEs)



Erasmus for Young Entrepreneurs Support Office c/o EUROCHAMBRES www.erasmus-entrepreneurs.eu support@erasmus-entrepreneurs.eu